Better at home than in prison?

The effects of Electronic Monitoring versus Incarceration on Recidivism in France

Anaïs Henneguelle*

Benjamin Monnery

Annie Kensey•

September 2015

Preliminary - Please do not circulate

Abstract

Many countries have recently adopted electronic monitoring (EM) as an alternative sentence in order to reduce incarceration while maintaining public safety. However, the empirical evidence on the effects of EM on recidivism (relative to prison) is very scarce worldwide. In this paper, we address this debated question using quasi-experimental data from France. Our empirical strategy exploits the incremental roll-in of electronic monitoring in France, which started as a local experiment in four courts in 2000-2002, and was later adopted by more and more courts. Our IV estimates show that fully converting prison sentences into electronic monitoring has long-lasting beneficial effects on recidivism, with estimated reductions in probability of reconviction of 6-7 percentage points (9-11%) after five years. These effects are particularly strong on electronically monitored offenders who had already experienced prison (1), were obliged to work while under EM (2), and received unexpected control visits from correctional officers at home (3). This pattern suggests that both rehabilitation and deterrence are important factors in reducing long-term recidivism, and that electronic monitoring can be a very cost-effective alternative to short prison sentences. However, we fear that the massive development of EM in France in recent years, with shorter and less intensive supervision, may reduce its effectiveness.

 $\mathbf{JEL}: K42$

Keywords: economics of crime, prison, electronic monitoring, recidivism

^{*} Ecole Normale Supérieure, Cachan; CNRS (UMR 8533), IDHES. anais.henneguelle@ens-cachan.fr

[°] Université de Lyon; CNRS, GATE, Ecully, F-69130, France. monnery@gate.cnrs.fr

[•] Ministère de la Justice - DAP (PMJ5); CNRS, CESDIP. annie.kensey@justice-gouv.fr The authors would like to thank Jean-Yves Lesueur and participants at the EALE conference (Wien 2015) for their useful comments.

Introduction

Many countries are slowly turning away from mass incarceration in favor of new forms of punishment. In the United States for example, after three decades of steady growth, the total prison population has been declining for five consecutive years since the peak of 2008 (Glaze and Kaeble, 2014). While the U.S. remain by far the largest prison system with 2.2 million inmates, a similar downward trend is currently observed among members of the Council of Europe, with their total prison population now under 1.7 million (Aebi and Chopin, 2014).

This slow decline in prison population is partly explained by the development of alternative penal sanctions which either avoid incarceration (front-end strategies) or hasten release from prison (back-end strategies). Among them, electronic monitoring (EM) is often considered as the most promising: this technology provides live surveillance of offenders ¹, and therefore *some* incapacitation and deterrence, for a tenfold lower cost of operation (about \$10 per day under EM compared to \$100 in prison ²). Moreover, the rehabilitative effects of imprisonment are not striking at first glance: in the five years following release, 77% of ex-prisoners are re-arrested in the U.S. (Durose et al., 2014), while 59% are re-convicted in France (Kensey and Benaouda, 2011).

From this perspective, EM seems like an attractive substitute for incarceration, especially in a context of prison overcrowding. This alternative sentence has already been implemented in many countries, and is growing very fast. For instance, among the 5 million offenders who are supervised in the community in the U.S. (Glaze and Kaeble, 2014), it is estimated that roughly 20 percent involve electronic surveillance (Gable and Gable, 2005). In England and Wales, 90,000 cases involved EM in 2012 (National Audit Office, 2013). In France, electronic surveillance concerns more than 20,000 offenders every year, compared to an annual inflow of 70,000 prisoners (DAP, 2015). However, in comparison to the increasing use of EM worldwide, there is surprisingly little evidence on the effects of electronic monitoring in terms of recidivism. Most existing studies use observational data to estimate how recidivism rates differ between groups of ex-prisoners and EM offenders, controlling for a small set of observable characteristics. In France, such methods yield a gap of about 20 percentage points in favor of EM offenders after five years (Benaouda et al., 2010). Unfortunately, these studies presumably provide only

^{1.} EM offenders are located live through the electronic device attached to their ankle. Depending on the technology used, one can either track the exact location of tagged offenders (GPS tracking) or simply make sure they are present in a designated place, usually their home (Radio Frequency tracking)

^{2.} These U.S. estimates are from Roman et al. (2012) and Kyckelhahn (2011). Similar figures apply in France, with a daily cost of 10€ under EM and about 100€ in prison (DAP, 2013)

raw differences and not estimates of the true causal effect on recidivism of serving a sentence at home or in prison: indeed, judges typically try to allocate electronic monitoring to offenders with the best prospects and the lowest intrinsic risk of recidivism. It is therefore very likely that such difficult judicial decisions do not only rely on measurable characteristics (like age or offense type), but also on a wide range of unobservable dimensions such as motivation, reentry prospects, family support, that may themselves affect recidivism. Only a handful of articles treat this selection bias convincingly, using quasi-experimental designs where similar offenders face dissimilar punishments. However, those papers are actually of limited help for judges and policy makers in Europe or the U.S. interested in the effectiveness of alternatives to prison: for example, the large beneficial effect found in Buenos Aires by Di Tella and Schargrodsky (2013), a 50% drop in recidivism after EM, may well be explained by the specificities of Argentine prisons, which are particularly tough and inhumane³; studying the Home Detention Curfew in United Kingdom, Marie (2015) also finds large beneficial effects of EM placement, but electronic monitoring is there a back-door complement to incarceration, not a front-door substitute; finally, in Denmark, Andersen and Andersen (2014) find beneficial effects of serving time under EM instead of in prison, but they only consider short-term labor-market ouctomes and not long-term recidivism.

The main contribution of this paper is therefore to estimate the effect of experiencing electronic monitoring instead of incarceration on future criminal activity in a European country. France provides a good case-study for the analysis of EM as it was among the early-adopters of electronic surveillance in Europe, and is now a massive user. Moreover, the sequential introduction of EM in France provides a clear quasi-experimental design: electronic surveillance was first experimented in four pilot courts in early 2000s, and later became available in more and more courts. We discuss this gradual roll-in in detail and provide evidence that endogenous selection of courts into EM is unlikely. We argue that the incremental implementation of EM generated sharp, exogenous discrepancies in eligibility to electronic monitoring between similar offenders, based on time and space. Finally, another motivation for studying France is that EM is a proper alternative to incarceration in the Penal Code: judges can fully convert any short prison sentence into electronic monitoring before incarceration. Therefore, all EM recipients under study in this paper were convicted to a prison sentence, but ended up serving their whole sentence at home under electronic monitoring. All these features allow us to obtain quasi-

^{3.} Plus, in this study, offenders who end up under EM have first spent time in jail before prosecution, and many of them also served some pre-trial detention in prison.

experimental estimates of the ATT effect of serving time at home under EM instead of in prison.

Our results show that simple comparisons highly overestimate the crime-preventing effect of electronic monitoring. The inclusion of a rich set of covariates reduces the gap in 5-year recidivism from 14-15 percentage points to 8-9 pp. When we additionally control for selection on unobservables using cross-court variation in access to EM, the estimated beneficial effect of serving time at home under EM, instead of incarcerated, reduces to 6-7 pp. This effect remains significant statistically and economically, as it suggests a long-term reduction in recidivism by 9-11% thanks to EM treatment. We also find that this effect is stronger on EM offenders who had prior prison convictions, were obliged to work while under surveillance, and received unexpected control visits at home from correctional officers during the monitoring spell. We also show that the estimated reduction in recidivism is not an artefact of short-term incapacitation at home but reveals more profound change (desistance from crime), with both rehabilitation and deterrence playing an active role.

The remaining of the paper is organized as follows. Section 1 discusses the potential effects of EM and prison in a simple model of recidivism, and reviews the best empirical evidence available. Section 2 presents the French institutional context and how EM was introduced in early 2000's. Section 3 shows the data and descriptive statistics. Section 4 presents our empirical strategy and provides support for the main identification hypothesis. Section 5 presents the main results and investigates the presence of qualitative effects (on offense type, severity) and heterogeneity in treatment effects (by type of offender and intensity of supervision). Section 6 discusses the mechanisms driving our results and their current validity in France. Section 7 concludes.

1 Theory and evidence

In line with the seminal model of Becker (1968), there is now compelling evidence that prison sentences prevent crime not only through incapacitation of criminals behind bars, but also by deterring potential offenders (Abrams, 2013). However, it is less clear whether the experience of incarceration also prevents recidivism among prisoners, or whether other forms of punishment might be more effective.

Theoretically, one may expect different types of effects. First, incarceration may have detrimental effects on offenders' future labor-market outcomes, due to human capital depletion inside prison and stigma after release. There is growing empirical evidence from

many countries that such harmful effects occur, with incarceration leading to more fragile employment trajectories after release (Western et al. (2001), Alós et al. (2014)). Using sentencing disparities between randomly assigned judges in Illinois, Aizer and Doyle (2015) find that incarceration has large adverse effects on juveniles' future outcomes, with an estimated 13 pp reduction in high school completion and a 23 pp increase in adult incarceration⁴. In another recent paper on Texas, Mueller-Smith (2014) shows that, in addition to its adverse impact on future economic wellbeing (lower employment and wages, higher take-up of food stamps), incarceration also disrupts family relationships with more divorce and less marriage. Conversely, alternative sanctions like electronic monitoring are far less disruptive in offenders' life-course (in terms of family, work, housing, etc.), as documented qualitatively by Hucklesby (2009).

Incarceration could also be more criminogenic than alternative sentences because of prison conditions themselves, which are often described as tough, degrading, and not rehabilitative. In Italy, Drago et al. (2009) show that recidivism, though uncorrelated with overcrowding or death rate at the prison level, is correlated with distance from the chief town of the province: post-release recidivism increases as prisons are located further away from the main cities, i.e. more isolated from families and communities. Also in Italy, Mastrobuoni and Terlizzese (2014) study the rehabilitative effect of a new "open prison" (near Milano), which offers far more freedom and activities to prisoners than the traditional Italian prisons: they find that serving more time in this open prison instead of a traditional one significantly reduces recidivism. This result is in line with a U.S. study by Chen and Shapiro (2007), where the authors exploit discontinuities in the assignment of federal prisoners to different security levels. They show that experiencing harsher prison conditions leads to more crime after release.

While stricter detention regimes may have criminogenic effects on their own, another explanation may be that prisoners who end up in high security facilities are exposed to particularly hardened criminals who exert a bad influence on others. According to this "school of crime" hypothesis, prison facilities allow criminals to learn from each other, build new networks, find new opportunities. This accumulation of criminal capital eventually converts into greater returns to crime after release, and therefore more recidivism. Recent empirical research from several countries confirms the existence of such criminogenic interactions between inmates. Studying recidivism among juvenile prisoners in Florida, Bayer et al. (2009) find that the probability to reoffend in a particular offense

^{4.} Hjalmarsson (2009) provides contrasting evidence from a sentencing discontinuity in the juvenile justice system of Washington state, finding that adult incarceration reduces recidivism among juveniles at the margin.

type is strongly related to own and peers' prior criminal experience in that offense. Similar findings are obtained for drug crime in France (Ouss, 2011) and Denmark (Damm and Gorinas, 2013), especially among cellmates of similar age. Such criminal peer effects are far less likely to occur among offenders sentenced in the community, and even more so under electronic monitoring as it usually entails home confinement for long hours, and therefore reduces potential interactions with other criminals.

Psychological factors may also apply, as documented by the large experimental and qualitative research on reciprocity, legitimacy of law, and compliance. In her interviews with EM offenders in England, Hucklesby (2009) finds that many offenders under monitoring comply with their curfew order because of reciprocity: they are aware that the worse (incarceration) has been avoided, and that EM placement represents a second chance for them. The "gift/counter-gift" principle of Mauss (1924) could therefore explain the relative effectiveness of alternative sentences.

In sharp contrast to these arguments, specific deterrence theory suggests that the personal experience of severe punishment (in the form of incarceration for example) makes the threat of future sentences more salient, costly, and therefore deters future crime. Conversely, offenders who obtained a more lenient sentence, such as electronic monitoring, may no longer fear future punishment and eventually commit more crime. Early evidence of such an effect is found in a randomized experiment among prisoners in California in the early 1970s (Berecochea and Jaman, 1981): in this experiment, a random group of prisoners obtained 6-month early release under parole, while the control group had to serve their prison sentence normally (three years of prison on average). The results showed a somewhat larger rate of recidivism among the earlyreleasees than in the control group. Similarly, in the state of Georgia, Kuziemko (2013) exploits both a mass release and discontinuities in sentencing guidelines, and finds that longer incarceration actually leads to a significant reduction in recidivism. In Sweden, a country with very short average prison stays (1-2 months), Landersø (2015) also finds that exogenous increases in prison time actually promote employment after release, an effect which appears to be driven by increased rehabilitation and better preparation for release.

1.1 A simple model of recidivism

The overall picture from existing research may look puzzling, as several competing arguments about incarceration seem to all have solid empirical groundings. In order to clearly understand how all these potential effects interact and eventually affect future

crime, let's consider a simple model of recidivism. An offender commits a new crime after having completed a sentence of perceived severity s (with $s^{EM} < s^{Prison}$) if:

$$U(s) < (1-p) * B(s) - p * C(s)$$
(1)

where U is the utility derived from a law-abiding life, B is the return to a new crime (in utility), C is the utility cost of future punishment, and p is the probability of future punishment. Building on prior empirical research, we expect U'(s) to be negative since experiencing harsher punishment (in the form of incarceration instead of EM) presumably reduces employment prospects, family ties, and more broadly attachment to society and the rule of law. We also hypothesize that prisons are schools of crime where offenders accumulate criminal capital (criminal skills, networks, opportunities), and therefore expect B'(s) to be positive. Finally, specific deterrence theory suggests that C'(s) is also positive as offenders who were severely punished the first time probably expect harsh punishment in case of reconviction too. Regarding the probability of punishment, we hypothesize that p does not vary with s for simplicity s.

Theoretically, the fact that electronic monitoring is more effective than incarceration implies that ex-prisoners who did not reoffend wouldn't have reoffended after EM either:

$$U(s^p) > (1 - p)B(s^p) - pC(s^p) \Rightarrow U(s^{EM}) > (1 - p)B(s^{EM}) - pC(s^{EM})$$
 (2)

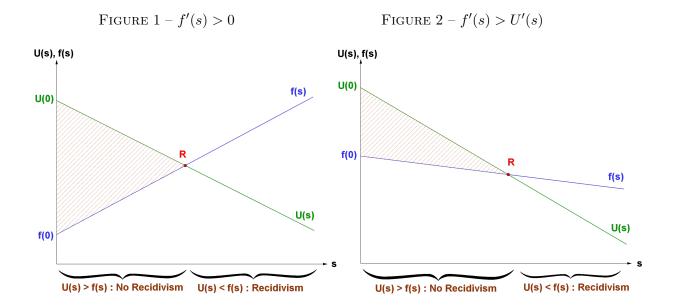
whereas the opposite is not true.

We briefly discuss two competing scenarios, denoting the expected utility derived from recidivism, (1-p)B(s) - pC(s), as f(s) for simplicity.

 $\mathbf{U}(\mathbf{0}) > \mathbf{f}(\mathbf{0})$ and $\mathbf{f}'(\mathbf{s}) > \mathbf{0}$ The first case corresponds to the situation of a one-time offender, with relatively high attachment to society and little interest in committing new offenses: in the absence of punishement, this individual would not reoffend. However, the experience of severe punishement may adversely affect his future behavior (through a large hardening effect, or low specific deterrence) and any increase in sentence severity leads to higher expected utility from recidivism f. In this case, depicted in Figure 1, implication 2 is verified irrespective of the slope of U(s): experiencing less severe sentences, such as EM instead of prison (movement to the left), reduces the propensity to

^{5.} However, we may imagine that an offender who spends time with experienced criminals inside prison can learn how to minimize risk of detection and conviction, suggesting a negative slope for p(s). On the other hand, one might think that ex-detainees are more closely watched by the police, and thus that p(s) exhibits a positive slope. For simplicity, we leave these potential effects aside and assume that p'(s) = 0.

reoffend and promotes future law-abiding behavior.

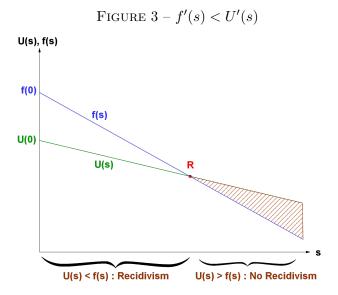


The same conclusion actually applies to all situations where U(0) > f(0) as long as f'(s) > U'(s), such as the one depicted in Figure 2. These scenarios where alternative sentences are always preferrable to incarceration can arise in a multitude of contexts: prison facilities which are neither rehabilitative nor deterrent, and only offer inmates a chance to accumulate criminal capital behind bars; socio-economic environments were ex-prisoners face serious stigma, etc.

f(0) > U(0) and f'(s) < U'(s) This alternative case corresponds to the situation of a repeat offender, with an intrinsic proclivity towards crime: in the absence of punishement, this individual would reoffend. However, imposing a more severe sentence reduces the propensity to reoffend if the marginal decline in the value of future crime is larger than the decline in utility from a law-abiding life, or f'(s) < U'(s), as shown in Figure 3.

This net beneficial effect of sentence severity arises when specific deterrence is very strong compared to criminal hardening. It could apply in case of strict solitary confinement for example, where prisoners suffer the pains of imprisonment (high specific deterrence) but are unable to build criminal capital with cellmates. Such an effect may also occur when prisoners benefit from rehabilitative programs while incarcerated (in-prison education or work, therapeutic treatment, etc.), which increase U.

Overall, this simple model suggests that the severity of past punishment can increase or decrease the propensity to commit a new crime, depending on the magnitude of specific deterrence compared to the two competing effects on U and B, namely desocialization



and *criminal hardening*. It remains an empirical matter to estimate the net effect on recidivism.

1.2 Existing estimates

As pointed by Aos et al. (2006) and Villettaz et al. (2006) in their meta-analyses on the effects of sanctions on recidivism, most estimates until recently were presumably contaminated by selection bias on unobservable characteristics. This threat is particularly obvious when few control variables are included in regressions or matchings, but concerns remain even when very rich data is used. Therefore, we focus on the handful of papers exploiting quasi-experimental designs where arbitrary or random events lead similar offenders to receive different punishments (EM or incarceration). Of course, such settings are not easy to find in practice: most judicial decisions allow some discretion from judges, who can then tailor sentences to fit the personality and situation of each offender (the opposite of random punishment).

In Buenos Aires, Argentina, criminal cases are assigned randomly to judges depending on their duty work days, which are determined by a lottery. Judges then have to decide whether alleged offenders should serve pre-trial detention inside prison or at home under electronic monitoring. Di Tella and Schargrodsky (2013) find that local judges greatly differ when making this decision : only one third of them (100/293) ever use EM in Buenos Aires during the period of study. The authors exploit these ideological differences as exogenous variations in the probability of EM treatment, and estimate the causal effect on recidivism of serving time under electronic monitoring instead of incarce-

rated. They find a significant 50% drop in the probability of re-arrest after EM compared to prison. This difference is confirmed when control variables are included, and when differences across judges serve as instruments. Overall, this paper is the first to provide compelling evidence of the dramatic crime-preventing effect of serving time at home under electronic surveillance, instead of in an Argentine prison. However, Di Tella and Schargrodsky (2013) note that such a striking effect may well be specific to Argentina: in this country, prison conditions are particularly inhumane, with large overcrowding and little hope for rehabilitation. It is therefore crucial to gather more evidence from other advanced countries.

To our knowledge, Marie (2015) is the first to provide quasi-experimental evidence of the beneficial effects of electronic monitoring in Europe. To do so, he exploits two administrative criteria in prisoners' eligibility to the Home Detention Curfew in England and Wales, a massive early-release program under EM. Discontinuites in eligibility, by age and sentence length, allow identification of the causal effect of obtaining early-release under electronic monitoring, instead of spending more time in prison. The Regression Discontinuity estimates show a large beneficial effect of EM, with reductions in probability of rearrest of 20% to 40% within two years. However, the program under study grants EM as an early-release device, not as a true substitute, so it remains uncertain whether fully converting custodial sentences into electronic surveillance before incarce-ration similarly prevents recidivism.

Another closely related study of EM comes from Denmark. Andersen and Andersen (2014) investigate how electronic monitoring affects unemployment (proxied by future social welfare dependence) compared to incarceration. To achieve identification, they rely on two policy reforms that expanded the use of EM in Denmark, in 2006 and 2008. Comparing pre-reform and post-reform samples of offenders (of which approximately half were granted EM), they run matching and differences-in-differences regressions and find that EM significantly decreases social welfare dependence in the first year. The beneficial effect of EM is however concentrated on young offenders (under 25 years old), while older offenders are not affected. Unfortunately, Andersen and Andersen (2014) are unable to investigate whether this effect lasts longer than one year (long-term impact versus locking-in effect), and whether criminal outcomes are also affected.

In France, prior work on EM and recidivism is mainly exploratory. Using the only data available at the time, Benaouda et al. (2010) compare reconviction rates between the first 492 EM offenders in France, and offenders convicted to other sentences in the North département in 1996. They find that EM offenders exhibit a 5-year recidivism rate

(42%) that is lower than among offenders convicted to prison, probation or community service. Unfortunally, they have little individual informations to make more precise comparisons. Going one step further, Henneguelle et al. (2015) merge the dataset on the first EM recipients with a national sample of prisoners released in 2002. This dataset includes a large number of individual characteristics, which are used to restrict the control group on important criteria and to run multivariate regressions and propensity score matching. The estimated difference in recidivism decreases sharply when observable heterogeneity is accounted for (from an initial 25 pp difference to about 12 pp), but this difference remains statistically significant. However, this empirical strategy remains uncertain as it may still be contaminated by selection on unobservables.

Exploiting a quasi-experimental design based on the specificities of the implementation of EM in France in the early 2000's, the current article attempts to go further and provide estimates of the causal effects of serving time at home under EM, instead of incarcerated, on future crime.

2 Institutional context

2.1 An experiment (2000-2002) followed by a gradual roll-in

On December 19th 1997, after years of parliamentary debates ⁶, the law n° 97-1159 introduced electronic monitoring in France as a substitute for incarceration. Legally, EM is not a principal sentence in France but a way of serving a prison term, before or during incarceration. Though the law was passed in 1997, it took several years to prepare the introduction of EM in France ⁷, and the practical implementation of electronic surveillance only began in year 2000 as a pilot experiment (Kensey et al. (2003) and Lévy and Pitoun (2004)).

The experimentation of EM took place in four high courts, or *Tribunaux de Grande Instance*, between October 1st 2000 and October 1st 2001: these courts were located in Agen, Aix-en-Provence, Lille and Grenoble. As explained by Lévy and Pitoun (2004), the choice of these four experimental locations was mainly motivated by whether the local judge(s) and prison head were sympathetic with the project, whether prison staff and judicial authorities worked well together locally, or whether the EM experiment

^{6.} Two Members of Parliament, Bonnemaison and Cabanel, wrote seminal reports on EM in 1983 and 1996 respectively. See Bonnemaison (1983) and Cabanel (1996).

^{7.} Between 1997 and 2000, some preliminary studies have been conducted in order to draw up a review on existing knowledge. These studies have concluded that an experimental phase was necessary, in order to test the equipments and the softwares provided by the different suppliers.

would face resistance from local unions ⁸. As we discuss in detail in Section 4, these four pilot courts didn't seem to differ from the other French courts on important observable characteristics such as prison overcrowding, local crime trends, or post-prison recidivism.

On January 1st 2002, just after the end of the experimental phase, 143 EM had been granted to offenders from the four pilot courts, of which 120 were completed. Then, the French correctional administration decided to expand electronic monitoring to the whole territory. Starting in January 2002, all French courts were allowed to grant EM to offenders who met the legal criteria. Local judges had first to request EM devices from the central administration, and could then grant tags to offenders.

However, this generalization process was long and geographically heterogenous. Only one new court, located in Béziers (South of France), granted EM as a substitute for incarceration in January 2002. The first wave of adoption truely occured between December 2002 and May 2003, with a dozen new courts participating. The EM roll-in then intensified in the second semester of 2003 (78 courts had granted at least one EM by December) and in early 2004 (112 courts by May) (Lévy and Pitoun, 2004). This process continued over the next few months, and all French courts eventually adopted electronic monitoring. Today, EM is massively used in France, with more than 20,000 tags granted every year, and about 10,000 offenders under EM on any given day (DAP, 2015).

Our empirical strategy exploits the early stages of this gradual roll-in (2000-2003). We use data collected by Kensey and Benaouda (2011) on the first 580 offenders who were granted EM in France, between October 2000 and March 2003. These offenders were either located in a pilot court, or in one of the 13 courts which rapidly adopted EM (between January 2002 and March 2003) as a substitute for incarceration. The map in Figure 9 shows the location of these courts over the metropolitan territory. All the other courts adopted EM later on (they do not appear in our database of the first 580 EM) and are therefore labelled as *late adopters*. We exploit these cross-court differences in access to EM to estimate the effect on future crime of serving time at home under EM instead of incarcerated. The intuition is that similar offenders had differential access to EM depending on their location: offenders who were convicted in a pilot or early-adopter court had more chances of obtaining EM than offenders located in a neighboring late-adopter court.

^{8.} Lévy and Pitoun (2004) also note that Agen hosts the national school of prison administration (ENAP), and that MP Cabanel comes from Grenoble : this may also explain why those two locations were chosen.

2.2 The selection of offenders into EM

In addition to EM availability at the court level, the path towards electronic monitoring is highly selective: offenders first have to fulfill several eligibility criteria, and must also receive the approval of a judge, who has ample room for discretion.

The eligibility criteria are explicitely listed in the Code de procédure pénale :

- Offenders are to be convicted to a short prison sentence of no more than one year, or the remaining of their current sentence should not exceed one year ⁹. In principle, all the cases who meet this criteria should be reviewed by the judge. However, in practice, about 90% of EM devices in France are granted before incarceration to short sentence offenders (Kensey et al., 2003) ¹⁰.
- Offenders are to have a place to stay equipped with a fixed-line telephone (to install the electronic device).
- Offenders are to give their consent for EM, as well as their landlord and family.

These legal criteria leave ample room for discretion by judges. In their study of the characteristics of the first 175 EM offenders, Kensey et al. (2003) show that many other factors are taken into account: type of offense (driving and drug offenses are particularly frequent among EM offenders), length of criminal record (recidivists are far less likely to benefit from EM), attitude towards the sentence, "maturity" or "psychological stability", etc. In fact, Kensey and Narcy (2008) show that offenders placed under EM between 2000 and 2006 are more similar to those convicted to non-custodial sentences (suspended prison, probation) than to incarcerated offenders: for instance, 92% of EM offenders were French compared to 77% among inmates; 42% had a partner, compared to 23% for prisoners. Only 18% of those under EM were illiterate or had very low schooling level, and 72% were employed before conviction (respectively 50% and 34% among inmates).

Overall, it seems that French judges use a great amount of discretion to select offenders under electronic monitoring, among the large pool of eligibles. EM offenders tend to have better reentry prospects (in terms of family support, work history, criminal background, etc.) and are therefore less likely to reoffend in the first place. These observable differences stress the need to control for a rich set of individual characteristics, and to rely on a quasi-experimental design to correct for plausible selection on unobervables too. We argue that the incremental roll-in of EM in France between 2000 and 2003 provides such a setting.

^{9.} This length was extended in 2009 to 2 years, but remained equal to 1 year for recidivists.

^{10.} In this study, we focus on offenders who benefited from EM before incarceration to estimate the effect of a full substitution of prison by electronic monitoring.

3 Data

Our dataset merges two nation-wide surveys conducted by the French Direction of Prisons Administration ¹¹: the first survey consists in a cohort sample of prisoners released in year 2002, and the second is the population of the 580 first EM recipients in France (between 2000 and 2003).

Two databases. The first database, which is called "Released 2002", uses a sample of 8537 offenders released between June 1st 2002 and December 31th 2002 to analyse recidivism. It was constructed using two sources of data, penal files and criminal records. Penal files are filled by prison facilities themselves, while offenders are serving their sentences. They contain basic sociodemographic data about convicts (gender, date of birth, self-declared employment and marital status, education, home city) but also some information about offenses (date, precise infraction, sentence) and incarcerations (location, dates of entry and release, sentence reductions). Criminal records register offenders' sentences, both before and after the incarceration that led to the 2002 release. They were collected in 2008, thus enabling to investigate recidivism five years after release ¹².

This sample has not been drawn at random in the general French prison population. Indeed, some categories were fully sampled, such as women, parolees or juveniles. Though useful to study subcategories of prisoners, the sampling scheme (with weights highly skewed, from 1 to 16) introduces much variance in the data, leading to very imprecise inference. To avoid this problem in our econometric estimations, we follow Solon et al. (2015) and include as regressors all the variables which were used for sampling. We therefore recover a representative effect of EM on recidivism.

The second database, called "EM Study", is the only existing study of recidivism among EM recipients in France. It contains individual data on the first 580 EM offenders, from the inception of electronic surveillance in France until March 2003. Since it is an exhaustive census, it is representative of the EM population, and therefore no weights are needed ¹³. This dataset collects socio-demographic data and criminal records up to 2008, allowing a follow-up period of more than five years. Out of the 580 sampled offenders, 515 (88%) obtained EM as a full alternative to incarceration (they did not

^{11.} We would like to particularly thank Annie Kensey, DAP PMJ5, who provided the data. This databases have been corrected by the INED (*Institut National d'Etudes Démographiques*) and by Aurélie Ouss, who we also want to thank.

^{12.} For more details about the construction of this database, see Maurin and Ouss (2009). The database they described concerned released from 1996, but the construction was exactly the same, except for the weights.

^{13.} For additional details, see Kensey et al. (2003).

spend a single day in prison), while the others obtained early release under EM during their prison spell. We consider the former as the *treated* group (EM offenders), while the latter who went to prison (usually for quite long periods) are part of the *control* group of ex-prisoners (they only obtained EM as part of an early-release program similar to parole).

Our dependent variable: recidivism. We define recidivism as any reconviction, regardless of the type of new offenses and sentences. On occasion, we also look at new prison sentences (reincarceration) to capture serious reoffending. Recidivism is measured after five years, which is typical for studies in France but much longer than most foreign research: in order to capture new offenses in the at-risk period, the clock starts on day of release for prisoners, and on first day under electronic monitoring for EM recipients ¹⁴. In addition to reconvicted offenders, we consider as recidivists the 26 EM recipients who were sent to prison during their supervision spell due to repeated incidents or a new offense. Neglecting those "failures" would bias the comparison in favor of EM.

We aknowledge that the use of reconviction data is an imperfect measure of recidivism (some offenses are not detected and prosecuted), and does not fully inform about rehabilitation. However, there is no data on ex-prisoners' rehabilitation or self-reported crime in France. Plus, eventhough absence of recidivism does not guarantee rehabilitation of ex-convicts, we argue that rampant recidivism clearly suggests that reinsertion failed. Therefore, a first step consists in working with recidivism data.

Sample restrictions. Our initial sample contains 9012 individuals, divided between 515 EM offenders (treated group) and 8497 prisoners (control group). However, we make several sample restrictions to drop those convicts who had clearly no chance of obtaining EM, regardless of its availability in their court.

First of all, many observations are not exploitable due to death or absence of criminal record for example. Plus, some individuals exhibit missing values for important variables, such as sentence length. We decide to drop these offenders (43 EM and 1716 prisoners, representing respectively 8.3% and 20.2% of the initial samples), leaving us with a sample of 7253 individuals (6781 ex-inmates and 472 ex-EM).

Because having a home was a necessary condition to obtain EM, we also drop all ex-inmates who didn't have a domicile when they arrived in prison (965 individuals,

^{14.} An alternative is to start the clock for EM recipients on the end date of surveillance: this would account for potential short-term incapacitation during home curfew under EM, but it would conversely neglect new offenses during surveillance. In robustness checks, we show that our estimates are not affected by the choice of starting time.

11.3% of the initial sample). Our sample then contains 6.288 individuals, splitted in 5816 ex-inmates and 472 ex-EM offenders.

We also focus on convicts whose incarceration, if any, took place after final conviction. We conversely drop inmates who were held in pretrial detention, as well as those whose prison sentence started exactly on the day of conviction. Our view is that these prisoners are inherently different from EM offenders, as judges considered them as posing a substantial threat and wanted them locked up as early as possible. Conversely, the very fact that treated offenders obtained EM at home demonstrates that judges didn't view them as too dangerous. This major difference leads us to consider as controls only prisoners who were incarcerated strictly after their final prison conviction. 2821 prisoners are dropped (33.0% of the initial sample), leaving a sample of 3467 individuals, with 2995 controls and 472 treated offenders.

Finally, we exclude individuals whose follow-up period for new convictions is shorter than 5 years. This last restriction concerns 3 EM recipients and 279 inmates (3.3% of the initial sample).

Our final study sample contains 3185 offenders convicted to prison, of which 469 obtained EM directly and 2716 spent time incarcerated.

Descriptive statistics Table 7 presents descriptive statistics with regards to sociodemographics, judicial variables and recidivism, for the full study sample (column (1)) but also both for treated (column (2)) and non treated (column (3)) individuals. Both subsamples are different on many aspects, even after restricting ourselves to domiciled convicts whose sentence was not executed before or on day of conviction. In particular, note that EM convicts are older, more likely to be employed and in couple before conviction, and to be convicted for traffic offenses (DUI, driving without a license). These observations are similar to those made by Kensey and Narcy (2008) on a larger sample of EM recipients.

In terms of recidivism rates within 5 years (corrected for weighted sampling), the two groups differ dramatically : 65% of ex-prisoners are reconvicted compared to 47% ex-EM offenders, yielding a gap of 18 percentage points. This difference is even larger when focusing on new prison sentences only (gap of 24 pp).

Finally, Figure 4 shows the evolution of recidivism rates over time in both groups: the recidivism gap between ex-prisoners (red) and EM recipients (blue) is large and quite stable over the whole follow-up period.

Table 1 – Sociodemographic and judicial variables

CEM	Variables	Mean	Mean	Mean	Diff.	Range			
			(EM)			Q			
Male 88.6% 93.2% 87.8% *** [0;1] Agea 31.3 33.3 30.9 *** [13.6;100.6] Standard deviation (11.2) (11.4) (11.2) (11.2) Employment 42.4% 64.0% 38.6% **** [0;1] Couple 33.3% 42.6% 31.7% *** [0;1] Children 44.5% 50.3% 43.5% *** [0;1] Prior convictions to prison Frequency 62.1% 69.1% 60.9% *** [0;27] Standard deviation (2.8) (1.9) (2.9) *** [0;27] Standard deviation (2.8) (1.9) (2.9) *** [0;1] Average number 54.0% 50.3% 54.6% † [0;1] Average number 0.9 1.9 0.8 **** [0;1] Standard deviation (16.6) 3.1 (1.1) (1.1) Type of i		(1)	` /	,	(4)	(5)			
Male 88.6% 93.2% 87.8% *** [0;1] Agea 31.3 33.3 30.9 *** [13.6;100.6] Standard deviation (11.2) (11.4) (11.2) (11.2) Employment 42.4% 64.0% 33.6% **** [0;1] Couple 33.3% 42.6% 31.7% *** [0;1] Children 44.5% 50.3% 43.5% *** [0;1] Prior convictions to prison Frequency 62.1% 69.1% 60.9% *** [0;27] Standard deviation (2.8) (1.9) (2.9) *** [0;27] Standard deviation (2.8) (1.9) (2.9) *** [0;1] Average number 54.0% 50.3% 54.6% † [0;1] Average number 0.9 1.9 0.8 **** [0;1] Average number 1.1 1.0 1.0 1.1 1.1 1.0 1.0									
Standard deviation (11.2) (11.4) (11.2) (11.2) Employment 42.4% 64.0% 33.6% **** [0;1] Couple 33.3% 42.6% 31.7% *** [0;1] Children 44.5% 50.3% 43.5% *** [0;1] Prior convictions to prison Frequency 62.1% 69.1% 60.9% *** [0;27] Average number 1.3 0.9 1.4 *** [0;27] Standard deviation (2.8) (1.9) (2.9) ** [0;21] Average number 54.0% 50.3% 54.6% † [0;1] Average number 0.9 1.9 0.8 *** [0;0] Type of initial offers Type of initial offers Type of initial offers Type of initial offers 4.7% 6.9% † [0;1] Type of initial offers 10.7% 14.1% 10.2% * [0;1				87.8%	***	[0;1]			
Employment	Age^a	31.3	33.3	30.9	***				
Couple 33.3% 42.6% 31.7% *** [0;1] Children 44.5% 50.3% 43.5% *** [0;1] Prior convictions to prison Frequency 62.1% 69.1% 60.9% *** [0;1] Average number 1.3 0.9 1.4 *** [0;27] Standard deviation (2.8) (1.9) (2.9) Prior convictions to alternative sentences Frequency 54.0% 50.3% 54.6% † [0;27] Average number 0.9 1.9 0.8 *** [0;20] Standard deviation (1.6) (3.1) (1.1)	Standard deviation	(11.2)	(11.4)	(11.2)		. , ,			
Couple Children 33.3% 44.6% 50.3% 43.5% *** [0;1] Prior convictions to prison Frequency 62.1% 69.1% 69.9% 60.9% *** [0;1] Average number 1.3 0.9 1.4 *** [0;27] Standard deviation (2.8) (1.9) (2.9) *** [0;27] Prior convictions to alternative sentences Frequency 54.0% 50.3% 54.6% ↑ [0;1] [0;20] Average number 0.9 1.9 0.8 *** [0;20] Standard deviation (1.6) (3.1) (1.1) (1.1) *** [0;20] Standard deviation (1.6) (3.1) (1.1) *** [0;1] Acts of Violence ^b 10.7% 14.1% 10.2% *** [0;1] ** [0;1] Sexual assaults ^c 6.6% 4.7% 6.9% ↑ [0;1] [0;1] Traffic ^d 19.5% 27.1% 18.2% *** [0;1] [0;1] Property ^e 33.7% 29.6% 34.4% * [0;1] [0;1] Drugs 10.9% 8.5% 11.3% ↑ [0;1] Prison sentence Initial sentence (months) 8.2 5.7 8.6 *** [0;1] Standard deviation (15.7) (3.5) (16.9) Early-release 34.8% 0 40.8% *** [0;1] <td< td=""><td>Employment</td><td>42.4%</td><td>64.0%</td><td>38.6%</td><td>***</td><td>[0;1]</td></td<>	Employment	42.4%	64.0%	38.6%	***	[0;1]			
Prior convictions to prison Frequency 62.1% 69.1% 60.9% **** [0;1] Average number 1.3 0.9 1.4 *** [0;27] Standard deviation (2.8) (1.9) (2.9) *** [0;27] Prior convictions to alternative sentences Frequency 54.0% 50.3% 54.6% † [0;1] Average number 0.9 1.9 0.8 *** [0;20] Standard deviation (1.6) (3.1) (1.1) *** [0;1] Type of initial offerses Acts of Violence ^b 10.7% 14.1% 10.2% * [0;1] Sexual assaultsc 6.6% 4.7% 6.9% † [0;1] Trafficd 19.5% 27.1% 18.2% *** [0;1] Drugs 10.9% 8.5% 11.3% † [0;1] Weapons 2.0% 2.1% 8.6 <td>Couple</td> <td>33.3%</td> <td>42.6%</td> <td>31.7%</td> <td>***</td> <td>[0;1]</td>	Couple	33.3%	42.6%	31.7%	***	[0;1]			
Frequency 62.1% 69.1% 60.9% *** [0;1] Average number 1.3 0.9 1.4 *** [0;27] Standard deviation (2.8) (1.9) (2.9) *** [0;27] Prior convictions to alternative sentences *** [0;1] Enguency 54.0% 50.3% 54.6% † [0;1] Average number 0.9 1.9 0.8 *** [0;20] Average number 0.9 1.9 0.8 *** [0;20] Standard deviation (1.6) (3.1) (1.1) *** [0;1] Average number 10.9 1.9 0.8 *** [0;1] *** Standard deviation 10.7% 14.1% 10.2% *** [0;1] Propertye 33.7% 29.6% 34.4% ** [0;1] Drugs 10.9% 8.5% 11.3% † [0;1] Weapons 2.0% 2.0% 8.6 ***	Children	44.5%	50.3%	43.5%	**	[0;1]			
Average number 1.3 0.9 1.4 *** [0;27] Standard deviation (2.8) (1.9) (2.9) (2.9) Prior convictions to alternative sentences Frequency 54.0% 50.3% 54.6% † [0;1] Average number 0.9 1.9 0.8 *** [0;20] Standard deviation (1.6) (3.1) (1.1)	Prior convictions to	prison							
Average number 1.3 0.9 1.4 *** [0;27] Standard deviation (2.8) (1.9) (2.9) *** [0;27] Prior convictions to alternative sentences Frequency 54.0% 50.3% 54.6% † [0;1] Average number 0.9 1.9 0.8 *** [0;20] Average number 0.9 1.9 0.8 *** [0;21] Average number 0.9 1.9 0.8 *** [0;21] Average number 0.9 1.9 0.8 *** [0;1] Type of initial offers Type of initial offers Acts of Violence* 10.7% 14.1% 10.2% ** [0;1] Sexual assaults* 6.6% 4.7% 6.9% † [0;1] Drison type (1.9) 8.5% 11.3% † [0;1] Prison sentence Initial sentence (months)	Frequency	62.1%	69.1%	60.9%	***	[0;1]			
Prior convictions to alternative sentences Frequency 54.0% 50.3% 54.6% † [0;1] Average number 0.9 1.9 0.8 *** [0;20] Standard deviation (1.6) (3.1) (1.1) ** [0;20] Type of initial offersers Acts of Violence ^b 10.7% 14.1% 10.2% * [0;1] Sexual assaults ^c 6.6% 4.7% 6.9% † [0;1] Traffic ^d 19.5% 27.1% 18.2% *** [0;1] Property ^e 33.7% 29.6% 34.4% * [0;1] Drugs 10.9% 8.5% 11.3% † [0;1] Weapons 2.0% 2.1% 2.0% ** [0;1] Weapons sentence Initial sentence (months) 8.2 5.7 8.6 *** [0;361] Standard deviation (15.7) (3.5) (16.9) *** [0;1] Prison characteristr	Average number	1.3	0.9	1.4	***				
Frequency 54.0% 50.3% 54.6% † [0;1] Average number 0.9 1.9 0.8 *** [0;20] Standard deviation (1.6) (3.1) (1.1) * [0;20] Type of initial offersers Extraord deviation 10.7% 14.1% 10.2% * [0;1] Sexual assaults ^c 6.6% 4.7% 6.9% † [0;1] Traffic ^d 19.5% 27.1% 18.2% *** [0;1] Propertye ^e 33.7% 29.6% 34.4% * [0;1] Drugs 10.9% 8.5% 11.3% † [0;1] Immigration 1.9% 0.0% 2.2% *** [0;1] Weapons 2.0% 2.1% 2.0% ns. [0;361] Standard deviation (15.7) (3.5) (16.9) *** [0;1] Early-release 34.8% 0 40.8% *** [0;1] Prison ty	$Standard\ deviation$	(2.8)	(1.9)	(2.9)					
Average number 0.9 1.9 0.8 *** [0;7] Standard deviation (1.6) (3.1) (1.1) Type of initial offerses Acts of Violence ^b 10.7% 14.1% 10.2% * [0;1] Sexual assaults ^c 6.6% 4.7% 6.9% † [0;1] Traffic ^d 19.5% 27.1% 18.2% *** [0;1] Property ^e 33.7% 29.6% 34.4% * [0;1] Drugs 10.9% 8.5% 11.3% † [0;1] Immigration 1.9% 0.0% 2.2% ** [0;1] Weapons 2.0% 2.1% 2.0% ns. [0;1] Weapons entence Initial sentence (months) 8.2 5.7 8.6 *** [0;361] Standard deviation (15.7) (3.5) (16.9) Early-release 34.8% 0 40.8% *** [0;1] Prison characterister Prison type Maison d'arrêt ^f 78.3% 80.0% 78.0% ns. [0;1] Centre de détention ^g 21.7% 20.0% 22.0% ns. [0;1] Overcrowding rate 112.1% 113.1% 111.9% ns. [26.6%;250%] Standard deviation (33.8%) (30.3%) (34.4%) Recidivism after 5 years (weighted for versampling) Any reconviction 64.4% 46.9% 65.1% *** [0;1]	Prior convictions to	alternati	ve sentenc	ces					
$ \begin{array}{ c c c c c } \hline \textbf{Type of initial offlense} \\ \hline \textbf{Acts of Violence}^{b} & 10.7\% & 14.1\% & 10.2\% & * & [0;1] \\ \hline \textbf{Sexual assaults}^{c} & 6.6\% & 4.7\% & 6.9\% & † & [0;1] \\ \hline \textbf{Traffic}^{d} & 19.5\% & 27.1\% & 18.2\% & *** & [0;1] \\ \hline \textbf{Traffic}^{d} & 19.5\% & 27.1\% & 18.2\% & *** & [0;1] \\ \hline \textbf{Property}^{e} & 33.7\% & 29.6\% & 34.4\% & * & [0;1] \\ \hline \textbf{Drugs} & 10.9\% & 8.5\% & 11.3\% & † & [0;1] \\ \hline \textbf{Immigration} & 1.9\% & 0.0\% & 2.2\% & ** & [0;1] \\ \hline \textbf{Meapons} & 2.0\% & 2.1\% & 2.0\% & ns. & [0;1] \\ \hline \textbf{Prison sentence} \\ \hline \textbf{Initial sentence (months)} & 8.2 & 5.7 & 8.6 & *** & [0;361] \\ \hline \textbf{Standard deviation} & (15.7) & (3.5) & (16.9) \\ \hline \textbf{Early-release} & 34.8\% & 0 & 40.8\% & *** & [0;1] \\ \hline \textbf{Prison tharacterists} \\ \hline \textbf{Prison type} \\ \hline \textbf{Maison d'arrêt}^{f} & 78.3\% & 80.0\% & 78.0\% & ns. & [0;1] \\ \hline \textbf{Centre de détention}^{g} & 21.7\% & 20.0\% & 22.0\% & ns. & [0;1] \\ \hline \textbf{Overcrowding rate} & 112.1\% & 113.1\% & 111.9\% & ns. & [26.6\%;250\%] \\ \hline \textbf{Standard deviation} & (33.8\%) & (30.3\%) & (34.4\%) \\ \hline \textbf{Recidivism after 5 years (weighted for oversampling)} \\ \hline \textbf{Any reconviction to prison} & 53.2\% & 30.5\% & 54.1\% & *** & [0;1] \\ \hline \textbf{Reconviction to prison} & 53.2\% & 30.5\% & 54.1\% & *** & [0;1] \\ \hline \end{tabular}$	Frequency	54.0%	50.3%	54.6%	†	[0;1]			
$ \begin{array}{c c c c c c c c c c c c c c c c c c c $	Average number	0.9	1.9	0.8	***	[0;20]			
Acts of Violenceb 10.7% 14.1% 10.2% ** $[0;1]$ Sexual assaultsc 6.6% 4.7% 6.9% † $[0;1]$ Trafficd 19.5% 27.1% 18.2% *** $[0;1]$ Propertyc 33.7% 29.6% 34.4% * $[0;1]$ Drugs 10.9% 8.5% 11.3% † $[0;1]$ Immigration 1.9% 0.0% 2.2% ** $[0;1]$ Weapons 2.0% 2.1% 2.0% $ns.$ $[0;1]$ Weapons sentence Initial sentence (months) 8.2 5.7 8.6 *** $[0;361]$ Standard deviation (15.7) (3.5) (16.9) *** $[0;1]$ Prison characteristricular sequences Prison characteristricular sequences $[0;1]$ $[0;1]$ Prison type $Maison d'arrêt^f$ 78.3% 80.0% 78.0% $ns.$ $[0;1]$ Overcrowding rate 112.1%	$Standard\ deviation$	(1.6)	(3.1)	(1.1)					
Sexual assaults ^c 6.6% 4.7% 6.9% † [0;1] Traffic ^d 19.5% 27.1% 18.2% *** [0;1] Property ^e 33.7% 29.6% 34.4% * [0;1] Drugs 10.9% 8.5% 11.3% † [0;1] Immigration 1.9% 0.0% 2.2% *** [0;1] Weapons 2.0% 2.1% 2.0% $ns.$ [0;1] Prison sentence Initial sentence (months) 8.2 5.7 8.6 *** [0;361] Standard deviation (15.7) (3.5) (16.9) *** [0;1] Prison characteristrestrestrestrestrestrestrestrestrestre	Type of initial offer	nse							
$ \begin{array}{c ccccccccccccccccccccccccccccccccccc$	Acts of Violence ^b	10.7%	14.1%	10.2%	*	[0;1]			
Propertye 33.7% 29.6% 34.4% * [0;1] Drugs 10.9% 8.5% 11.3% † [0;1] Immigration 1.9% 0.0% 2.2% ** [0;1] Weapons 2.0% 2.1% 2.0% ns. [0;1] Prison sentence Initial sentence (months) 8.2 5.7 8.6 *** [0;361] Standard deviation (15.7) (3.5) (16.9) *** [0;1] Prison characteristristristristristristristristristrist	Sexual assaults ^c	6.6%	4.7%	6.9%	†	[0;1]			
$ \begin{array}{c ccccccccccccccccccccccccccccccccccc$	$Traffic^d$	19.5%	27.1%	18.2%	***	[0;1]			
$\begin{array}{c ccccccccccccccccccccccccccccccccccc$	Property ^e	33.7%	29.6%	34.4%	*	[0;1]			
$\begin{array}{c ccccccccccccccccccccccccccccccccccc$	Drugs	10.9%	8.5%	11.3%	†	[0;1]			
$ \begin{array}{c ccccccccccccccccccccccccccccccccccc$	Immigration	1.9%	0.0%	2.2%	**	[0;1]			
$ \begin{array}{c ccccccccccccccccccccccccccccccccccc$	Weapons	2.0%	2.1%	2.0%	ns.	[0;1]			
$ \begin{array}{c ccccccccccccccccccccccccccccccccccc$	Prison sentence								
Early-release 34.8% 0 40.8% *** $[0;1]$ Prison characteristics Prison type $Maison\ d'arrêt^f$ 78.3% 80.0% 78.0% $ns.$ $[0;1]$ $Centre\ de\ d'etention^g$ 21.7% 20.0% 22.0% $ns.$ $[0;1]$ Overcrowding rate 112.1% 113.1% 111.9% $ns.$ $[26.6\%;250\%]$ $Standard\ deviation$ (33.8%) (30.3%) (34.4%) Recidivism after 5 years (weighted for oversampling) Any reconviction 64.4% 46.9% 65.1% *** $[0;1]$ Reconviction to prison 53.2% 30.5% 54.1% *** $[0;1]$	Initial sentence (months)	8.2	5.7	8.6	***	[0;361]			
$ \begin{array}{c ccccccccccccccccccccccccccccccccccc$	$Standard\ deviation$	(15.7)	(3.5)	(16.9)					
$\begin{array}{c ccccccccccccccccccccccccccccccccccc$	Early-release	34.8%	0	40.8%	***	[0;1]			
$\begin{array}{c ccccccccccccccccccccccccccccccccccc$	Prison characteristics								
Centre de détentiong 21.7% 20.0% 22.0% ns. [0;1] Overcrowding rate 112.1% 113.1% 111.9% ns. $[26.6\%;250\%]$ Standard deviation (33.8%) (30.3%) (34.4%) (34.4%) Recidivism after 5 years (weighted for oversampling) Any reconviction 64.4% 46.9% 65.1% *** $[0;1]$ Reconviction to prison 53.2% 30.5% 54.1% *** $[0;1]$	Prison type								
Overcrowding rate 112.1% 113.1% 111.9% ns. [26.6%;250%] Standard deviation (33.8%) (30.3%) (34.4%)	Maison d'arrêt ^f	78.3%	80.0%	78.0%	ns.	[0;1]			
$ \begin{array}{c ccccccccccccccccccccccccccccccccccc$	Centre de détention ^g	21.7%	20.0%	22.0%	ns.	[0;1]			
$ \begin{array}{cccccccccccccccccccccccccccccccccccc$	Overcrowding rate	112.1%	113.1%	111.9%	ns.	[26.6%;250%]			
Any reconviction 64.4% 46.9% 65.1% *** $[0;1]$ Reconviction to prison 53.2% 30.5% 54.1% *** $[0;1]$	$Standard\ deviation$	(33.8%)	(30.3%)	(34.4%)					
Reconviction to prison 53.2% 30.5% 54.1% *** $[0;1]$	Recidivism after 5 years (weighted for oversampling)								
	Any reconviction	64.4%	46.9%	65.1%	***	[0;1]			
Sample Size 3185 469 2716	Reconviction to prison	53.2%	30.5%	54.1%	***	[0;1]			
	Sample Size	3185	469	2716					

The sample is composed of offenders who had a home and who started serving their sentence (in prison or under EM) strictly after their date of conviction. † p<10%, * p<5%, ** p<1%, *** p<0.1%.

^a Age at the beginning of the sentence (age at incarceration for ex-inmates or age at EM).

^b "Acts of violence" include homicides and assault and battery.

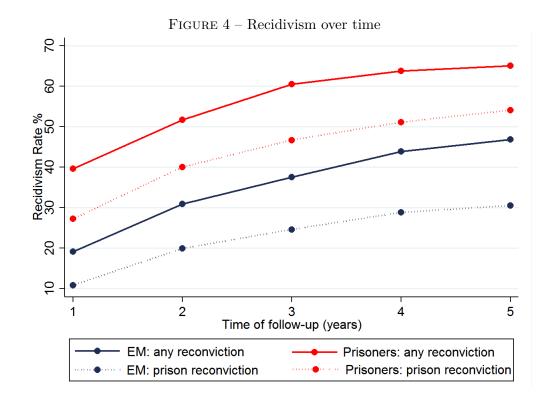
^c "Sexual assaults" include rapes, sexual aggressions, offenses against honor and indecencies.

^d "Traffic" includes drink-driving and other common offenses (speeding, driving license-related violations, etc.).

 $^{^{\}mathrm{e}}$ "Property" includes all kinds of thefts and robberies, destructions and frauds.

 $^{^{\}rm f}$ "Maisons d'arrêt" are prison facilities for pretrial detainees, or for those sentenced to less than 2 years.

g "Centres de détentions" are prison facilities for inmates sentenced to more than 2 years.



4 Empirical strategy

We rely on a series of empirical strategies to obtain estimates that are robust to different assumptions. Our main strategy builds on the incremental introduction of electronic monitoring across French courts: as explained in Section 2, EM was first experimented in 4 pilot courts starting from October 2000, and then became legally available to all 193 courts after January 2002. However, EM was not implemented in practice in most courts before several years: only 13 of them delivered at least one EM device before May 2003. Hence courts are of three types: pilot courts (n=4), early-adopter courts (n=13), and late-adopters (n = 176). We use this disparity across courts as a source of variation in the individual probability of EM treatment. Note already that we explore a different approach later, only exploiting within-court variation in the use of EM over time, obtaining similar but less precise estimates.

The main concern with our between-court strategy is that courts which adopted EM between 2000 and 2003 may systematically differ from late-adopters. For example, some courts may have purposely decided to implement electronic monitoring to combat high recidivism, massive overcrowding, or rising crime rates. Such local differences may affect post-prison recidivism on their own, which would violate our exclusion restrictions. To investigate the hypothesis of endogenous selection of courts into EM, we collected additional data and check whether differences are observed between EM courts and

late-adopters.

First, we consider how recidivism rates differed between EM and non-EM courts before the introduction of electronic monitoring. To do so, we restrict the study sample to prisoners who were incarcerated before the first EM device (if any) was granted in their court. Then, we regress recidivism on the type of court (pilot, early-adopter, or late-adopter) controlling for a rich set of individual characteristics, to make sure that comparisons are not biased by differences in offenders' compositions across courts. The estimates in Table 7 (Appendix) do not support the idea that courts which adopted EM rapidly had larger recidivism rates prior to the implementation of electronic monitoring: the estimated differences are both small in magnitude (-0.02 for pilot courts, +0.01 for early-adopters) and insignificant. Similarly, we look at recidivism in the late 1990's, using a previous cohort sample from the correctional administration (Kensey and Tournier, 2005). This dataset originates from a nation-wide study of 2200 ex-prisoners released in 1996-1997, and whose reconvictions were followed until 2002. Again, covariate-adjusted differences in recidivism are small and insignficant between pilot, early-adopter and lateadopter courts. Overall, these results strongly suggest that courts which rapidly adopted EM (between 2000 and 2003) were remarkably similar to other French courts in terms of recidivism. Therefore, our IV results using between-court variation are unlikely to be driven by local differences in recidivism.

Second, we consider local crime rates. We could expect that courts decided to adopt EM to manage a surge in local crime, threatening our empirical strategy. To test this hypothesis, we rely on annual département-level data ¹⁵ (the Homeland Ministry doesn't provide crime statistics at the court level). We compare crime levels and crime trends in départements with a pilot or ealy-adopter court, and other départements where no court adopted EM rapidly (late-adopters). In terms of levels, pilot and early-adopters tend to display substantially higher crime rates for both violent and property offenses during the 1996-2001 period (levels are expressed in number of reported offenses per 1000 inhabitants). This is probably due to the fact that pilot and early-adopter départements include densely populated areas (Marseille, Lille, Paris, etc.) which usually exhibit higher levels of crime. However, property and violent crime follow parallel trends in the three types of départements. Hence, the delayed adoption of EM across départements didn't seem to be a reaction to different trends in local crime rates.

Third, we consider prison overcrowding: rising population/capacity ratios may have

^{15.} $D\'{e}partements$ are small administrative regions in France, like counties. France counts about 100 $d\'{e}partements$ and the average number of High Courts per $d\'{e}partement$ is two.

pushed some courts into electronic monitoring, which may independently affect recidivism. To test this hypothesis, we collect overcrowding rates in all prison facilities on January 1st of each year (1996, 1999, 2000, 2001, 2002) and construct weighted average rates for each type of court, based on the flow of offenders convicted in court c and incarcerated in prison p. Figure 11 shows how these overcrowding rates vary over time for the three types of courts: overcrowding tends be somewhat larger in pilot and early-adopter courts, but differences are small (less than 10 percentage points) and insignificant. Similarly, when we focus on short-term prisons ($Maisons\ d'Arrêt$), differences remain modest. Based on the small existing elasticities of recidivism with respect to prison overcrowding (Drago et al., 2011), we do not expect such small differences to affect our EM treatment effects. In addition, note that overcrowding in early-adopter courts was very close to late-adopter courts on January 2002 (when EM was legalized in all courts), suggesting that courts which adopted EM rapidly did not face any particular problem of overcrowding compared to other French courts.

4.1 Econometric specification

Our objective is to estimate the causal effect of serving a prison sentence at home under EM, instead of incarcerated, on individual probability of recidivism. This corresponds to the estimation of the ATT effect of EM treatment. To account for potential endogeneity of treatment, we consider a two-equation model where identification derives from two exclusion restrictions, or instruments, capturing EM availability at the court level: one dummy variable for being judged in a pilot court, and a second dummy for being judged in an early-adopter court. We therefore assume that courts are exogenous to individual criminal decisions: offenders do not strategically choose crime locations (and therefore court of judgment) to have access to EM. This assumption seems highly credible as 98% of those who obtained EM (460 out of 469) lived in the département where they were judged.

Our two-equation model writes as follows:

$$Recid_{i,c,t}^* = \beta_0 + \beta_1 E M_{i,c,t} + \mathbf{X}'_{i,c,t} \boldsymbol{\beta} + \mu_c + \epsilon_{i,c,t}$$
(3)

$$EM_{i,c,t}^* = \alpha_0 + \alpha_1 Pilot_{c,t} + \alpha_2 Early Adopter_{c,t} + \mathbf{X}'_{i,c,t} \mathbf{\gamma} + u_c + e_{i,c,t}$$
(4)

We account for the qualitative nature of the dependent and endogenous variables (Recid and EM) by estimating a recursive bivariate probit model by maximum likelihood. This model explicitly controls for the correlation between the error terms (the

unobservables) of the two equations, denoted ρ . For comparison purposes, we also estimate the naïve Equation 3 alone by probit and OLS. Importantly in our cross-court design, the structure of the error term allows for intra-court correlation.

The vector X includes a rich set of individual characteristics. First, we include all the variables used in the weighted sampling scheme to obtain a representative estimate of the effect of EM treatment on recidivism 16 : this notably includes gender, juvenile (age<18), type of initial offense, and early-release under parole. We are therefore able to measure how benefiting from EM affects the probability to reoffend in a representative sample of prisoners.

We also include socio-demographic variables that are presumably correlated with both EM treatment and future crime: age and age squared, employment status, relationship status and parenthood.

We precisely control for criminal background using four variables: two dummies for prior convictions to prison or alternative sentences, and two continuous variables for the total number in each category. We also include a second-degree polynomial for the length of initial prison sentence, as prior work shows that short-sentence prisoners (those convicted for theft for example) reoffend much more on average than long-sentence prisoners (convicted for rape or murder).

We finally add a dummy for other early-release programs ¹⁷ to account for the potential effects of early-release among prisoners: this is especially important in the French context where early-release is often long to obtain, and therefore mostly benefits to long-sentence prisoners (who are not eligible to EM). We also include a linear trend for time of release to get rid of potential time trends in risk of recidivism over time (due to changes in policing or economic conditions for example) between our two datasets ¹⁸.

5 Results

5.1 Benchmark estimates

We first report in Table 2 naïve estimates of Equation 3 using probit and linear probability models. They serve as a benchmark since they treat the EM treatment as an exogenous variable, and therefore do not correct for potential selection bias. We focus

^{16.} As recently suggested by Solon et al. (2015). This is particularly important since the sample of prisoners over-represents parolees, a positively selected group of prisoners with good reentry prospects.

^{17.} In addition to parole, prisoners can obtain early-release under EM, semi-libert'e and placement \grave{a} l'ext'erieur.

^{18.} Remember that prisoners are released in the second semester of 2002, whereas EM offenders are released in the 2000-2003 period. In addition to the inclusion of a linear time variable, we later consider the potential for non-linear time trends in robustness checks (results are robust).

Table 2 – Electronic Monitoring and Recidivism

		morning and i				
	Y = Any Reconviction In The Next 5 Years					
	(1)	(2)	(3)	(4)		
Probit Model						
Electronic Monitoring	-0.1404**	-0.1406**	-0.1203***	-0.0794**		
Electronic Monitoring	(0.0410)	(0.0410)	(0.0317)	(0.0274)		
$Pseudo R^2$	0.19	0.19	0.24	0.29		
Linear Prob. Model						
Dl4	-0.1502***	-0.1510***	-0.1280***	-0.0922**		
Electronic Monitoring	(0.0443)	(0.0445)	(0.0350)	(0.0305)		
$Adj. R^2$	0.23	0.23	0.28	0.33		
Initial sentence length		X	X	X		
Demographics			X	x		
Past convictions				X		
N	3185	3185	3185	3185		

Robust standard errors in parentheses, clustered at court level. $^+$ p < 0.1; * p < 0.05; ** p < 0.01; *** p < 0.001. All regressions control for the variables used for weighted sampling. Probits report Average Marginal Effects.

on the more conservative Probit estimates, but the OLS results are similar.

The specification in Column 1 doesn't control for any individual characteristic but simply account for weighted sampling. The estimate suggests that offenders under EM are 14 percentage points less likely to be reconvicted in the next five years than those released from prison. This difference is both large in magnitude and highly significant. To account for the fact that prisoners are convicted to longer sentences than EM holders on average, we control in Column 2 for initial sentence length (quadratic polynomial). The results remain virtually unaffected. Column 3 additionally controls for the set of demographics: the estimated difference in recidivism drops to 12 pp. Finally, controlling for past convictions further reduces the estimated gap to 8 pp.

Overall, the inclusion of a large set of covariates decreases the estimated gap in recidivism by more than 40%, from about 14 pp to 8 pp. This pattern supports the idea of positive selection on observables from French judges in the allocation of EM: offenders who were granted EM displayed relatively good prospects (in terms of employment, family support, criminal background, etc.) and low risk of recidivism. However, even after controlling for this large set of characteristics, the estimated difference in recidivism remains largely and significantly in favor of EM recipients compared to incarcerated offenders.

5.2 Causal estimates from cross-court variation

In order to account for potential selection on unobervables too, we exploit the differential availability of electronic monitoring between courts. Column 1 reports our benchmark probit estimate (-7.9 pp) when the EM treatment is considered as exogenous. In Column 2, we run our recursive bivariate probit model where identification is obtained from two dummy variables capturing EM availability at the court level : as expected in case of selection on unobservables, the correlation coefficient ρ is negative and the estimated average marginal effect of EM decreases. However, the estimate is still large and significant, and suggests that serving time at home instead of in prison significantly reduces recidivism after 5 years by 6.9 pp on average. In Column 3 and 4, we estimate alternative models (IV probit and Two Stage Least Squares) : the results are very similar.

Overall, these causal estimates tend to be somewhat smaller than the benchmark, naïve estimates (though differences are not statistically significant). This pattern, and the negative sign of ρ , support the idea that judges wisely selected EM offenders on both observable and unobservable characteristics. However, even after controlling for this selection process, a large and significant gap of 6-7 percentage points in risk of recidivism remains. We attribute it to the causal ATT effect of serving time at home under electronic monitoring instead of in prison. Given the 64% recidivism rate in the representative sample, our results suggest that EM treatment reduces recidivism by 9% to 11% after 5 years.

5.3 Robustness Checks

We run a series of robustness checks in Table 8 (Appendix). First, we limit the potential for unobserved heterogeneity between courts and socio-economic contexts: to do so, we focus on neighboring courts in a radius of 100 kilometers around each EM court, or include $d\acute{e}partement$ fixed effects. Both strategies yield significant negative estimates for EM and suggest that our results are not driven by unobserved contextual differences.

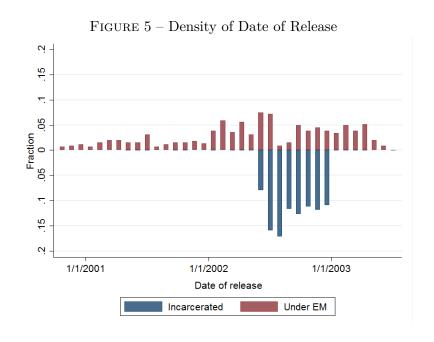
A second concern is that our dataset merges two samples from different time periods: ex-inmates are all drawn from a cohort of prisoners released between June 1st and December 31st 2002, whereas the EM group contains all those who were discharged from electronic surveillance from the beginning of the program (end of 2000) to March 2003. Therefore, our results could be sensitive to non-linear time trends in the risk of

Table 3 – Electronic Monitoring and Recidivism

	TIBLE 6 Blootions Montoring and Residential					
	Probit	Bi-Probit	IV-Probit	2SLS		
$Y_1 = \text{Recidivism}$						
Electronic Monitorina	-0.0794**	-0.0685*	-0.0620^{+}	-0.0766*		
Electronic Monitoring	(0.0274)	(0.0307)	(0.0322)	(0.0349)		
Y_2 = Electronic Monitor.						
D:1 10		0.2633***	0.6700***	0.6701***		
PilotCourt		(0.0110)	(0.0441)	(0.0443)		
		0.2116***	0.2141***	0.2138**		
Early Adopter Court		(0.0131)	(0.0635)	(0.0637)		
Initial sentence length	X	X	X	X		
Demographics	X	X	X	x		
Past convictions	X	X	X	X		
ho	9105	-0.110 (0.098)	9105	2105		
N	3185	3185	3185	3185		

Robust standard errors in parentheses, clustered at court level. $^+$ p < 0.1; * p < 0.05; ** p < 0.01; *** p < 0.001. All regressions control for the variables used for weighted sampling. Probits report Average Marginal Effects.

recidivism, for example due to temporal breaks in police forces or economic conditions. To deal with such temporal shifts, we drop all EM offenders who were discharged long before or late after the second semester of 2002. To still have a sufficient number of EM beneficiaries, we keep those who were discharged between March 1st 2002 and March 31st 2003. Again, the estimate remains similar so temporal breaks in risk of recidivism are not a concern.



Third, we drop all prisoners convicted to a sentence longer than one year, since they were ineligible to electronic monitoring. Though this new restriction reduces the sample

size (to 2828), it should not affect our results since our specification controls for initial sentence flexibly using a second-degree polynomial. As expected, the estimated marginal effect (-6.3 percentage points) remains large and significant, suggesting that our results are not biased by unmodelled differences in sentence length between prisoners and EM offenders.

Fourth, we use an alternative starting date for the measure of recidivism: up to now, we have computed recidivism as any new conviction in the 5 years following date of release (for prisoners) or date of start of electronic surveillance (for EM offenders) since they are at risk of reoffending even during their period of monitoring. However, one may argue that EM offenders are somewhat incapacitated at home while under electronic surveillance, so that the at risk period actually starts at the end of the electronic monitoring. We use this alternative starting date to compute recidivism, and find similar results again.

Fifth, we use alternative constructions for our between-court instruments. We consider either a full set of court FE, or a single dummy for EM-court or not. Both methods confirm our previous results.

Finally, we turn to a very different approach and only exploit within-court variation in access to EM over time. To do so, we focus on EM courts and construct a dummy variable taking 1 if the sentence started after the first implementation of EM in a given court, and 0 otherwise. Simple probit estimates yield a covariate-adjusted gap in 5-year recidivism of about 13 percentage points. When running bivariate probit regressions, the new instrument is found to have a large effect on probability to obtain EM (+0.26 percentage points, F = 61), and the estimated marginal effect of EM on recidivism is -0.066. This effect is not precisely estimated (p-value = 0.19) but note that this within-court strategy leads to a dramatic reduction in sample size (N=809), and yields an estimate very similar to our preferred estimate of -0.069 (using between-court variation). Overall, it is very reassuring to obtain such comparable estimates of the effect of EM on recidivism after using between-court and within-court sources of variation. Unfortunately, the sample size makes it difficult to combine the two approaches and obtain credible Diff-in-Diff estimates.

Overall, we find strong support for the robustness of our results.

5.4 Type and severity of new offenses

We now consider whether EM affects the type and severity of new offenses. First, we classify new offenses in three categories with high recidivism rates: property crime (22%)

Table 4 – Crime-specific effects and severity

17	TABLE 4 Crime-specific enects and severity						
	Type of New Crime			Severity of New Crime			
	Property	Traffic	Other	Prison	Prison Recid		
Electronic Monitoring	-0.0186 (0.0165)	-0.0241 (0.0187)	-0.0338 ⁺ (0.0190)	-0.0973** (0.0294)	-0.1227*** (0.0310)		
N	3185	3185	3185	3185	1768		
Recidivism Rate	22.2%	18.8%	23.4%	53.1%	78.5%		
Estimated $\%$ EM effect	(-8.4)	(-12.8)	-14.4	-19.0	-15.6		

Robust standard errors in parentheses, clustered at court level. $^+$ p < 0.1; * p < 0.05; ** p < 0.01; *** p < 0.001. Crime-specific estimates are obtained simultaneously by 3SLS to achieve convergence, while severity estimates are obtained by bivariate probit. All regressions include the full set of control variables and correct for endeogeneity of EM using the same between-court instruments.

recidivism), traffic offenses (19%), and others such as assaults, drug-related offenses, etc. (23%). We estimate these three (non-mutually-excluding) crime-specific probabilities and EM treatment simultaneously by Three Stage Least Squares. We also investigate through recursive bivariate probits whether the new sentence is custodial, conditional on recidivism, to proxy offense severity.

The estimated marginal effects are reported in Table 4. Regarding offense type, EM tends to reduce recidivism in all three crime categories, though the estimates are imprecise and reach marginal significance only for "other" offenses (with a 14% reduction in 5-year recidivism in this category).

In terms of severity, the estimates are much larger and suggest that EM reduces the probability of receiving a new prison conviction after 5 years by almost 10 percentage points (19%). When focusing on reoffenders, the large beneficial effect of EM remains, with an estimated 15% reduction in prison conviction conditional on recidivism.

Overall, we interpret the relative homogeneity of our (imprecise) crime-specific estimates as evidence that the crime-preventing effect of EM applies to all types of offenses. However, our severity estimates suggest that EM offenders commit less serious crimes than ex-prisoners in the next five years, conditional on recidivism. This interpretation is in line with the literature on criminal hardening inside prison. However, a competing view is that EM does not affect actual crime severity, but that EM offenders simply benefit from more lenient sentences from judges in case of recidivism (to further avoid incarceraton): such judicial bias in favor of ex-EM offenders would overestimate the true severity-reducing effect of EM. However, we are skeptical about this hypothesis because all sampled offenders were prison convicts already, and would still be eligible to EM again, even in case of a new (short) prison sentence.

5.5 Why/When is EM effective?

We attempt to understand the conditions for the effectiveness of electronic monitoring. To do so, we run separate bivariate probit regressions on subsamples based on possibly important mediating factors.

Unexpected control visits First, we split EM offenders in two groups, depending on whether they received a random, unexpected visit at home from correctional officers during curfew hours (to control that they truely respected the curfew, as suggested by the EM device). The separate regressions yield very different estimates: EM was very effective at reducing recidivism among those who received at least one unexpected visit (-10 pp) while it had little effect on those who never received a visit from correctional officers (point estimate of -0.02). One may suspect endogeneity in the choice of visiting certain offenders and not others, but note that if the most crime-prone offenders are targeted for control visits, this bias would attenuate, not exacerbate, the effect of visits on recidivism. Moreover, it appears that the probability of control mainly varies between courts, not between offenders within courts: for example, 97% of EM offenders were visited in Aix-en-Provence, compared to only 10% in Agen. We take this as evidence that unexpected control visits were not endogenous, case-by-case decisions, but reflected different local practices (as confirmed by Kensey et al. (2003)). The striking difference in outcomes suggests that unexpected visits act as a strong deterrent device, confirming qualitative evidence from interviews in England (Hucklesby, 2009).

Incidents We also restrict the EM sample to those who provoked an incident during their period of monitoring (e.g. returning home late without justification). Among them, EM has no significant effect on recidivism, whereas it is very beneficial for those who provoked no incident (-11 pp). However, note that the occurrence of incidents is probably endogenous and simply signal low compliance and high risk of recidivism.

Obligations In France, judges usually require EM recipients to complete particular activities while under surveillance, such as working (355 out of 472), playing an active role in family (62), or following a medical treatment (73). We investigate whether EM is more or less effective depending on those obligations. Our results show that EM is very effective for those who had to work while under surveillance (-8 pp), and has no

significant effect on offenders who were not subject to this obligation (controlling for initial employment status). We do not find similar positive effects of family and medical obligations, either because they do not matter for crime prevention, or maybe because these obligations are less respected by EM recipients (since they are difficult to control by judges and parole officers).

Length of stay under EM We investigate whether the beneficial effect of EM are mediated by the length of electronic surveillance. To do so, we split EM offenders at the median length (63 days). The estimates show a somewhat larger effect when surveillance lasts longer than 2 months (-0.09 pp versus -0.05 pp). This result is in line with Di Tella and Schargrodsky (2013) who find large crime-reducing effects of EM in Argentina, where the average surveillance spell is much longer than in France (420 days).

Demographics We then look at the mediating effect of demographics. Electronic monitoring seems to have very similar effects on those who have children or not, and those who are in a relationship or not. Regarding age, the effect of electronic monitoring seems somewhat larger among younger offenders (under the median age of 28), which echoes the findings of Aizer and Doyle (2015) and Andersen and Andersen (2014). Finally, prior employment status does not seem to play a big mediating role, as point estimates in both groups are close: this result suggests that what matters in terms of work is not whether offenders formerly had a job or not, but whether they are *required* to work while under EM.

Prior incarceration Another interesting question is whether EM is more beneficial among offenders who were never incarcerated before (for example because they avoid the scars of prison), or among those who already had an experience of prison (because future imprisonment has a larger deterrent effect on them). We find evidence that the effect of EM is more beneficial among those who had already been convicted to prison before (-14 pp). This supports the idea that EM can trigger reciprocal behavior and maintain specific deterrence among formerly incarcerated offenders (EM is viewed as a second chance), whereas offenders who never went to prison before may consider EM as a lenient, non-deterrent punishment, generating feelings of impunity.

We discuss the potential mechanisms further in the next section.

Table 5 – Heterogeneity of effects by profile and supervision

Profile	Yes	No	Supervision	Yes	No
Younger than 28 Has children	-0.0786* (0.0376) -0.0748	-0.0521 (0.0359) -0.0749**	Unexpected visit Incident during EM	-0.0965*** (0.0224) -0.0187	-0.0243 (0.0318) -0.1064**
In a relationship ^a	(0.0458) $-0.08022*$ (0.0384)	(0.0249) -0.0799^+ (0.0478)	Obligation: work	(0.0354) $-0.0787**$ (0.0297)	$ \begin{array}{c} (0.0366) \\ -0.0342 \\ (0.0547) \end{array} $
Employed	-0.0725^{+} (0.0397) -0.1423^{*}	-0.0697 (0.0464) -0.0601	${\rm EM\ length}>{\rm median}$	-0.0882* (0.0391)	-0.0526^+ (0.0316)
Prior incarceration ^{a}	(0.0604)	(0.0467)			

Robust standard errors in parentheses, clustered at court level. p < 0.1; p < 0.05; ** p < 0.01; *** p < 0.00. All regressions include the full set of control variables.

6 Discussion

6.1 Incapacitation, deterrence, or genuine long-term change?

While under electronic monitoring, offenders are compelled to respect strict home curfew for long hours, with permission to leave only for work or other rehabilitative activities. One may therefore suspect that the estimated crime-preventing effect of EM is predominantly explained by incapacitation at home. However, we discard this view for several reasons: first, the average spell under electronic monitoring is only 73 days (about half of EM offenders stay no more than 2 months, and 95% less than 6 months) so it seems unlikely that such short-term incapacitation may explain the large effects observed five years later. Second, we obtain very similar estimates when we start the 5-year clock after the end of the monitoring spell (Table 8), which gets rid of the shortterm incapacitation-at-home effect. Third, the percent reduction in recidivism thanks to EM is not particularly large at the beginning (while under home curfew), but actually seems to be highest in the medium run (1 to 3 years). To see this temporal pattern, we estimate the effect of EM on recidivism at different time horizons: after only one quarter, one semester, and then each year up to the fifth year. The results in Table 6 show that the percent reduction in recidivism is similar in the first quarter (-12.5%) and after 4 or 5 years (-13.5% and -10.6%). This pattern provides further evidence that the crime-preventing effect of EM is not driven by short-term incapacitation under home curfew: its impact remains similarly strong several years after the end of supervision.

a : estimation by 2SLS to solve convergence issues in ML.

Table 6 – Causal effects at different time windows

	Q1	Q2	Y1	Y2	Y3	Y4	Y5
Electronic Monit.	-0.0211 (0.0278)	-0.0453 (0.0307)	-0.0750** (0.0267)	-0.0701* (0.0299)	-0.1045** (0.0337)	-0.0851** (0.0297)	-0.0685* (0.0307)
N	3467	3467	3467	3467	3467	3467	3185
Recidivism Rate	16.9%	27.1%	38.8%	51.0%	59.7%	63.1%	64.4%
EM effect in $\%$	(-12.5)	(-16.7)	-19.3	-13.7	-17.5	-13.5	-10.6

Robust standard errors in parentheses, clustered at court level. $^+$ p < 0.1; * p < 0.05; ** p < 0.01; *** p < 0.001. All regressions are bivariate probits with the same two instruments, and the full set of control variables.

Overall, our interpretation is that the beneficial effect of electronic monitoring on long-term recidivism derives from a mix of rehabilitation and deterrence. Indeed, our estimates in Table 5 suggest that obligation to work while under EM helps prevent recidivism, probably through better attachment to the labor market and increased opportunity cost of crime. Also note that home curfew implies spending more time with family, and conversely less time outside exposed to criminal peers and opportunities. In addition to opportunity cost, such changes in social ties may foster change in preferences, attitudes, and promote desistance from crime (Hucklesby, 2009). Second, our results show that EM is most effective on offenders who had already been to prison before: this may suggest that receiving EM is not perceived as a lenient punishment by former prisoners, but more as a second chance and an opportunity to seize: therefore, reduced deterrence (i.e. impunity effect) may not be a concern for ex-prisoners, but only for inexperienced offenders who don't know prison. Finally, we find that EM has much more impact when it is accompanied by unexpected control visits at offenders' house. This last finding suggests that visits make the probability of detection more salient in offenders' mind (upward update of p in the beckerian tradeoff), and that this effect lasts surprisingly much longer than simply during the period of monitoring. All in all, we take this as evidence that short-term sanctions in the community such as EM can have large, long-term effects on criminal behavior, as soon as they include ingredients of both rehabilitation and deterrence.

6.2 Current practices and current validity

Our results are obtained from the early stages of implementation of EM in France (from October 2000 to March 2003), a period where EM was a nascent alternative to incarceration, used in only a few hundred cases annually. As Figure 6 shows, the flow of

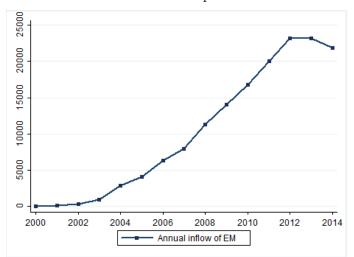


Figure 6 – The massive development of EM in France

offenders into EM rapidly increased after 2003, with about 6,000 EM delivered in 2006 for example. Today, it is estimated that about 20,000 offenders convicted to prison avoid incarceration each year thanks to electronic monitoring. This massive change in size may have large implications for the current validity of our findings. To explore this point, we exploit more recent data collected by the French Prison Administration (Kensey and Narcy, 2008) on a large representative sample of about 2,000 EM offenders, from 2003 to 2006 (covering about 20% of all EM over the period). We study how the selection and supervision of offenders under EM changed over time, in order to discuss the validity of our findings in more recent times.

Figure 7 reports the evolution of the main observable characteristics of EM offenders between 2000 and 2006 ¹⁹. Overall, there is little change in the profile of EM offenders, except for the increase in the share of DUI offenses. This relative stability suggests that the process of selection of EM offenders remained similar between 2000 and 2006.

In terms of supervision however, the massive development of EM in France had large consequences. Figure 8 shows the evolution of control visits at home (blue bars): from 2000 to 2002, about two thirds of EM offenders received at least one unexpected control visit from correctional officers during their period of monitoring. After 2003, these controls dramatically dropped and almost disappeared in 2006 ²⁰. Similarly, the median duration of EM sharply decreased over time, from about 80 days in 2000 to less than 50 days in 2006. This pattern suggests that the massive development of EM in France coincided with a sharp decrease in correctional supervision for EM offenders.

^{19.} Unfortunally the data doesn't include past in carceration, which we find as an important mediator in the effectiveness of ${\rm EM}$

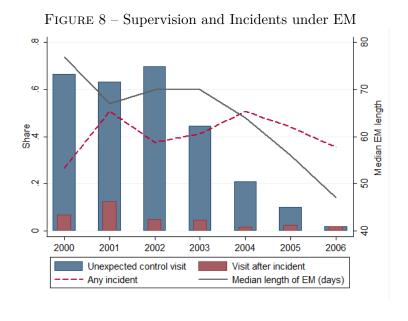
^{20.} Anecdotal evidence from practicionners suggests that such unexpected controls are very rare today too. But unfortunally, we don't have more recent data to support this trend.

œ ဖ N 0 2001 2003 2000 2002 2004 2005 2006 2003 2006 2000 2001 2002 2004 2005 Theft Robbery Female **Employed** Traffic DUI Children In a relationship Assault Sexual aggr High-school education Embezzlement

Figure 7 – Observable characteristics of EM offenders

On the other hand, there is no major change in the occurrence of incidents (about 40%of cases throughout the period), control visits after an incident (less than 10%), or obligation to work (around 80%).

Overall, we view the dramatic fall in unexpected control visits and length of supervision as a threat to the current validity of our findings: indeed, our estimates in Table 5 suggest that EM was mainly effective in reducing 5-year recidivism among offenders who received unexpected visits, and monitored for longer spells, while it had a lesser impact on the others.



7 Conclusion

This article provides new evidence on the effects of serving a prison sentence at home under electronic monitoring, instead of incarcerated, on future crime. To achieve identification of causal treatment effects, we exploit the gradual introduction of EM in France, which started as a pilot experiment in four courts (in 2000-2002) before its progressive adoption by more and more courts. We provide strong evidence to support our main empirical strategy using cross-court variation in access to EM (which assumes no endogenous selection of courts into EM), but also show estimates using only within-court changes over time.

Our results show that simple comparisons between EM offenders and ex-prisoners highly overestimate the beneficial impact of electronic monitoring on recidivism: the estimated gap in reconviction reduces from about 14-15 percentage points to 8-9 pp after included a rich set of control variables. When we additionally correct for selection on unobservables, using the status of courts with regard to EM as instruments (pilot court, early-adopter, late-adopter), the estimated treatment effect reduces further to 6-7 percentage points. However, this effect is robust and statistically and economically significant: it implies a reduction in probability of reconviction of 9% to 11%. We show that this effect, measured after 5 years, is not an artefact of short-term incapacitation at home, but seems to capture long-term change and desistance from crime.

We also investigate the mechanisms driving our results. It turns out that the crime-reducing effect of EM concentrates on offenders who had already experienced prison, who were required to work under EM, and who received unexpected control visits at home. We view this as evidence that labor-market attachment matters, and that electronic monitoring can generate specific deterrence when surveillance is salient (through control visits) and when offenders know what is at stake (thanks to previous experience of prison). However, we provide evidence that the rapid development of EM in France after 2004-2005 coincided with a dramatic change in supervision practices, with far less control visits and shorter spells of monitoring. These recent evolutions may well weaken the current validity of our findings, and inevitably question the effectiveness of EM today. Unfortunately, there is no recent data source on EM and recidivism to conduct such an up-to-date evaluation.

With regards to existing research, our results confirm that electronic monitoring can be a very effective alternative to incarceration. However, our estimates of crime-reduction are smaller than those obtained by Di Tella and Schargrodsky (2013) in Argentina and Marie (2015) in England and Wales. Several reasons may explain these differences: different prison conditions (notably between Argentina and Western countries), different composition of EM recipients (in Argentina, some EM offenders were very serious criminals for example), different judicial stages (in Argentina, EM intervenes after a few days of incarceration but before trial; in England, EM is an early-release program for prisoners; in France, EM is a full alternative to incarceration), and finally different supervision practices under EM (in terms of length ²¹, obligations, control visits, etc.).

^{21.} In Argentina (Di Tella and Schargrodsky, 2013), the average spell under EM lasts 420 days, compared to only 2 months in the current sample from France

References

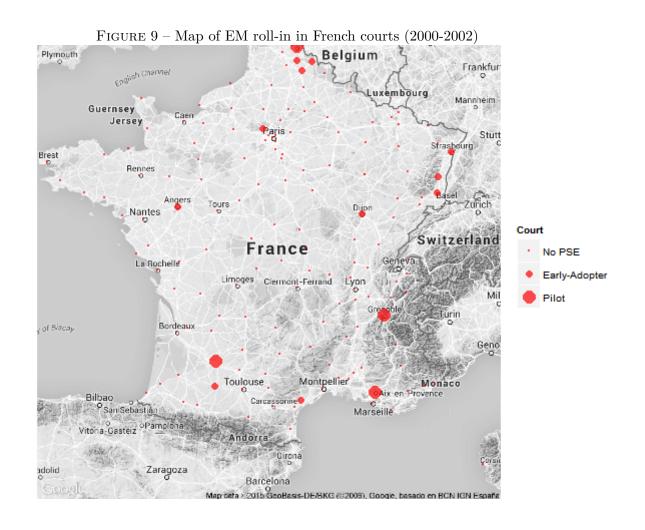
- Abrams, D. S. (2011). Building criminal capital vs. specific deterrence: The effect of incarceration length on recidivism. UC Berkeley Working Paper: Berkeley Program in Law and Economics.
- Abrams, D. S. (2013). The imprisoner's dilemma: A cost-benefit approach to incarceration. *Iowa Law Review 98*, 905–970.
- Aebi, M. F. and J. Chopin (2014). Annual penal statistics, space i, survey 2013: Prison populations. Technical report, Council of Europe.
- Aizer, A. and J. J. Doyle (2015). Juvenile incarceration, human capital, and future crime: Evidence from randomly assigned judges. The Quarterly Journal of Economics 130(2), 759–803.
- Alós, R., F. Esteban, P. Jódar, and F. Miguélez (2014). Effects of prison work programmes on the employability of ex-prisoners. *European Journal of Criminology*.
- Andersen, L. and S. Andersen (2014). Effect of electronic monitoring on social welfare dependence. Criminology & Public Policy 13(3).
- Aos, S., M. Miller, and E. Drake (2006). Evidence-based public policy options to reduce future prison construction, criminal justice costs, and crime rates. Technical report, Olympia: Washington State Institute for Public Policy.
- Bayer, P., R. Hjalmarsson, and D. Pozen (2009). Building criminal capital behind bars: Peer effects in juvenile corrections. *The Quarterly Journal of Economics* 124(1), 105–147.
- Becker, G. S. (1968). Crime and Punishment: An Economic Approach. *Journal of Political Economy* 76, 169.
- Benaouda, A., A. Kensey, and R. Lévy (2010). La récidive des premiers placés sous surveillance électronique. Cahiers d'études pénitentiaires et criminologiques.
- Berecochea, J. E. and D. R. Jaman (1981). Time served in prison and parole outcome an experimental study, report number 2. Technical report, California Department of Corrections.
- Bonnemaison, G. (1983). Face à la délinquance : prévention, répression, solidarité. Technical report, Rapport au Premier ministre.

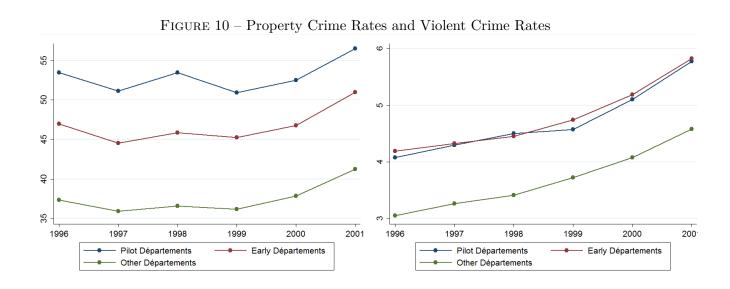
- Cabanel, G.-P. (1996). Pour une meilleure prévention de la récidive. Technical report, Sénat.
- Chen, K. and J. M. Shapiro (2007). Do harsher prison conditions reduce recidivism? a discontinuity-based approach. *American Law and Economics Review*.
- Damm, A. P. and C. Gorinas (2013). Deal drugs once, deal drugs twice: peer effects on recidivism from prisons. In C. Gorinas (Ed.), Essays on Marginalization and Integration of Immigrants and Young Criminals—A Labor Economics Perspective. Aarhus University.
- DAP (2015). Les chiffres-clés de l'Administration Pénitentiaire au 1er Janvier 2015. Technical report.
- Di Tella, R. and E. Schargrodsky (2013). Criminal recidivism after prison and electronic monitoring. *Journal of Political Economy* 121(1), 28–73.
- Drago, F., R. Galbiati, and P. Vertova (2009). The deterrent effects of prison: Evidence from a natural experiment. *Journal of Political Economy* 117(2), 257–280.
- Drago, F., R. Galbiati, and P. Vertova (2011). Prison conditions and recidivism. *American Law and Economics Review* 13(1), 103–130.
- Durose, M. R., A. D. Cooper, and H. N. Snyder (2014, April). Recidivism of prisoners released in 30 states in 2005: Patterns from 2005 to 2010. Technical report, U.S. Department of Justice, Bureau of Justice Statistics.
- Gable, R. K. and R. S. Gable (2005). Electronic monitoring: Positive intervention strategies. Federal Probation 69(1).
- Glaze, L. E. and D. Kaeble (2014, December). Correctional populations in the united states, 2013. Technical report, U.S. Department of Justice, Bureau of Justice Statistics.
- Henneguelle, A., A. Kensey, and B. Monnery (2015). Une autre approche de l'effet de la surveillance électronique sur la récidive. Cahiers d'études pénitentiaires et criminologiques.
- Hjalmarsson, R. (2009, November). Juvenile Jails: A Path to the Straight and Narrow or to Hardened Criminality? *Journal of Law and Economics* 52(4), 779–809.

- Hucklesby, A. (2009, June). Understanding offenders' compliance: A case study of electronically monitored curfew orders. *Journal of Law and Society* 36(2), 248–271.
- Kensey, A. and A. Benaouda (2011). Les risques de récidive des sortants de prison. une nouvelle évaluation. Cahiers d'études pénitentiaires et criminologiques 36.
- Kensey, A. and M. Narcy (2008). Les caractéristiques socio-démographiques des personnes sous pse (2000-2006). Cahiers d'études pénitentiaires et criminologiques.
- Kensey, A., A. Pitoun, R. Lévy, and P.-V. Tournier (2003). Sous surveillance électronique. La mise en place du "bracelet électronique" en France (octobre 2000 - mai 2002). Travaux & Documents (Direction de l'Administration Pénitentiaire).
- Kensey, A. and P.-V. Tournier (2005). Prisonniers du passé? cohorte des personnes condamnées, libérées en 1996-1997 : examen de leur casier judiciaire 5 ans après la levée d'écrou. Direction de l'Administration Pénitentiaire, Travaux et Documents, 348 pages.
- Kling, J. R. (2006). Incarceration length, employment, and earnings. *American Economic Review 96*(3), 863–876.
- Kuziemko, I. (2013). How should inmates be released from prison? An assessment of parole versus fixed-sentence regimes. The Quarterly Journal of Economics 128(1), 371–424.
- Kyckelhahn, T. (2011). Direct expenditures by criminal justice function, 1982-2007. Technical report, Washington, D.C.: Bureau of Justice Statistics.
- Landersø, R. (2015). Does incarceration length affect labor market outcomes? *Journal* of Law and Economics 58(1), 205–234.
- Lévy, R. and A. Pitoun (2004). L'expérimentation du placement sous surveillance électronique en france et ses enseignements (2001-2004). Déviance et Société.
- Marie, O. (2015). Early release from prison on electronic monitoring and recidivism: A tale of two discontinuities. *mimeo*.
- Mastrobuoni, G. and D. Terlizzese (2014). Rehabilitating Rehabilitation: Prison Conditions and Recidivism. EIEF Working Papers Series 1413, Einaudi Institute for Economics and Finance (EIEF).

- Maurin, E. and A. Ouss (2009). Sentence reductions and recidivism: Lessons from the Bastille Day quasi experiment. IZA Discussion Papers 3990.
- Mauss, M. (1923-1924). Essai sur le don. forme et raison de l'échange dans les sociétés primitives. *Année Sociologique*.
- Mueller-Smith, M. (2014). The criminal and labor market impacts of incarceration. Working paper, Working paper.
- National Audit Office (2013). The ministry of justice's electronic monitoring contracts.

 Technical report.
- Ouss, A. (2011). Prison as a school of crime: Evidence from cell-level interactions. Working paper.
- Roman, J. K., A. M. Liberman, S. Taxy, and M. P. Downey (2012, September). The costs and benefits of electronic monitoring for washington, d.c. Technical report, District of Columbia Crime Policy Institute.
- Solon, G., S. J. Haider, and J. M. Wooldridge (2015). What are we weighting for? Journal of Human Resources 50(2), 301–316.
- Villettaz, P., M. Killias, and I. Zoder (2006). The effects of custodial vs non-custodial sentendes on re-offending: A systematic review of the state of knowledge. Technical report, Campbell Systematic Review.
- Western, B., J. R. Kling, and D. F. Weiman (2001, June). The labor market consequences of incarceration. *Crime and Delinquency* 47(3), 410–427.





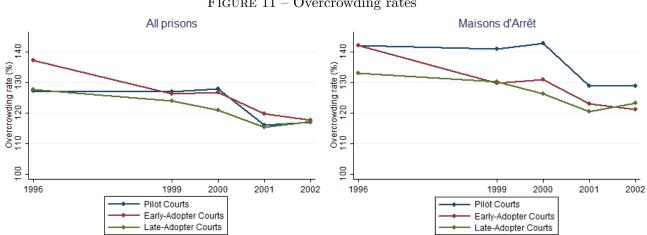


Figure 11 – Overcrowding rates

Table 7 – Differences in 5-Year Recidivism Before the Introduction of EM

	2002 cohort	1996-1997 cohort
Pilot court	-0.0209 (0.0311)	-0.0142 (0.0483)
Early-adopter court	0.0113 (0.0154)	-0.0086 (0.0387)
Ref: late-adopters	0	o ´
Initial sentence length	X	X
Demographics	X	X
Past convictions	X	X
N	5901	2207

The table reports $\hat{\beta}$ (s.e.) from OLS regressions of 5-year recidivism after controlling for large set of individual characteristics. The 2002 sample only includes prisoners who were incarcerated before the first EM was granted in their court (if any). Prison releasees of 1996-1997 are matched to the future type of their corresponding court, based on the location of their prison. † p<10%, * p<5%, ** p<1%, *** p<0.1%

Table 8 – Robustness : Electronic Monitoring and Recidivism

	Probit	Bi-Probit
100km neighboring courts	-0.0833**	-0.0773*
TOOKIII Heighboring courts	(0.0299)	(0.0350)
N = 1883		
Départements FE	-0.0923**	-0.0844*
Departements FE	(0.0277)	(0.0271)
N = 3185		
Released 3/1/2002 - 3/31/2003	-0.0757**	-0.0608^{+}
Tteleased 3/1/2002 - 3/31/2003	(0.0290)	(0.0330)
N = 2998		
Initial sentence ≤ 12 months	-0.0752**	-0.0630*
Initial sentence \(\leq 12\) months	(0.0284)	(0.0317)
N = 2828		
Alt Starting Data	-0.0826**	-0.0712*
Alt. Starting Date	(0.0268)	(0.0300)
N = 3185		
Instr : Court FE	-0.0794**	-0.0718*
mstr. Court FE	(0.0274)	(0.0312)
N = 3185		
Instr: EM-court dummy	-0.0794**	-0.0529 ⁺
mstr: EM-court dummy	(0.0274)	(0.0315)
N = 3185		
Instr. Refere / After first EM	-0.1279**	-0.0657
Instr: Before/After first EM	(0.0425)	(0.0497)
N = 809		

Robust standard errors in parentheses, clustered at court level. $^+$ p < 0.1; * p < 0.05; ** p < 0.01; *** p < 0.001. All regressions include the full set of control variables. Average Marginal Effects reported.